

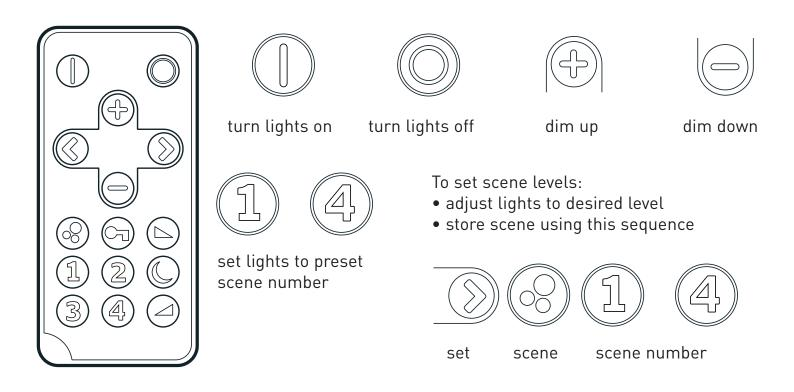
### green-i remote control handset

For use with green-i switches to enable the following modes:

- Manual dimming and brightening
- Security mode
- Night light mode
- Scene setting and fade speed adjustment



# basic operation and scene setting



# dimmer fade speed adjustment



areen-





### **Soft on** – how quickly the lights turn on

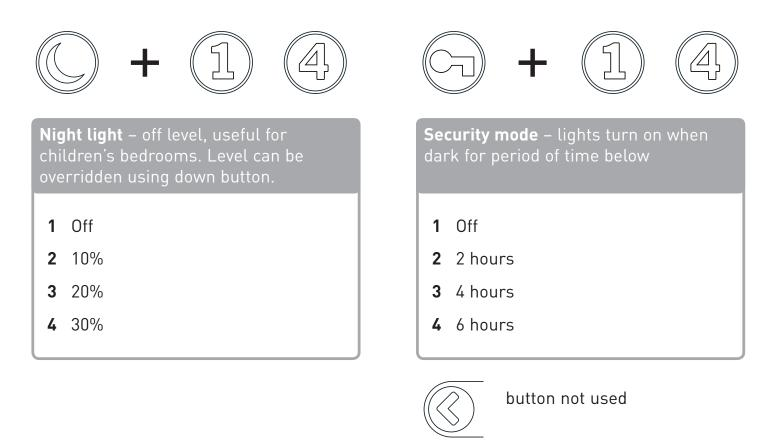
- 1 Immediate
- **2** 2 sec
- **3** 7 sec
- 4 depends on measured light level. If it is very dark, the lights will dim the lights up slowly for maximum user comfort.

### **Soft off** – how quickly the lights turn off

- 1 Immediate
- **2** 2 sec
- **3** 7 sec
- **4** 10 sec




# night light and security mode





# battery





### Replacing the Battery

The battery compartment is located on the bottom edge of the handset.

Release the retaining lug (Fig 1) to allow the battery holder to be slid out (Fig 2).

Lift out the battery from the holder and insert a replacement battery (type CR2025 or equivalent), ensuring correct polarity.

Slide the holder back into the handset, ensuring that the retaining lug clicks into place.



Dimensions 86mm x 4mm x 67mm Weight 0.017kg Battery 3Vdc lithium battery, type CR2025 (supplied with unit)

Temperature 0°C to 35°C Humidity 5 to 95% non-condensing Compliance EMC-2004/108/ECLVD-2006/95/EC

UK and international patents pending EU registered design no. 000638069-0003, 000638069-0004



EMS 534520



FM 45789





CP Electronics Brent Crescent London NW10 7XR

T: + 44 (0)333 900 0671 F: + 44 (0)333 900 0674 www.cpelectronics.co.uk enquiry@cpelectronics.co.uk